smartexperience



Base-plate for HTI Headend

The BACK-500 base-plate allows to fix mechanically the HTI product range modules, to distribute the supply lines and to communicate the different modules that are inserted in the headend.





Capacity for 5 modules

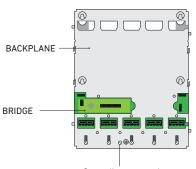






Main feature

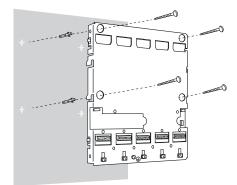
- The base-plate is formed by two parts:
- 1. Backplane
- 2. USB bridge
- The **backplane** is in charge of fixing the modules, distributing the power supply and carrying the communication lines towards the USB bridge.
- The USB bridge in in charge of connection all the modules that are inserted in the base-plate with the master module.
- Interconnected base-plate, does not need alimentation bridges between modules.
- The base-plate can be fixed to the wall or in a rack frame by means **SR-HTI** of fixing accessories (joining 2 base-plates.



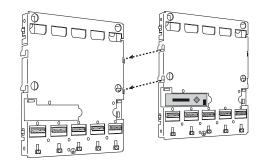
Grounding connection

Wall fixing of the base-plate

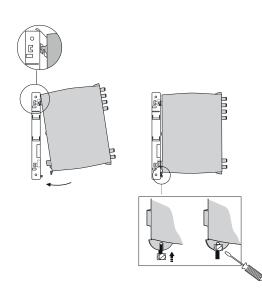
Fitting modules in the base-plate

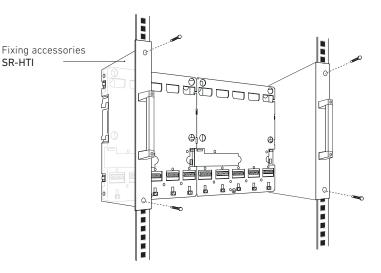


Horizontal joining of two BACK-500 base-plates



Rack 19" fixing for two base-plates (BACK-500) headend installation







P° Miramón, 170 20014 San Sebastián - SPAIN Tel.: +34 943 44 88 00 - Fax: +34 943 44 88 20 television@ikusi.com - www.ikusi.tv

| MODEL | BACK-500 |
|-----------------|-------------------|
| REF. | 3866 |
| Number of solts | 5 |
| Connectors type | PCle |
| Dimensions | 210 x 257 x 24 mm |
| Packaged weight | 1 kg |

BACK-500